

VIETNAM DAILY

[Market Commentary]

Stocks posted further gains on the new decree issuance that paved the way for the Government to raise capital in state-owned banks

[Futures/ETFs]

Futures moved sideways and ended lower amid cautious sentiment after Johnson & Johnson paused COVID-19 vaccine trials

[Market Movers]

HVN, TCM

October 13, 2020

		Chg
	Index	(%, bp)
Ho Chi Minh	929.86	+0.44
VN30	878.35	+0.39
VN30 futures	876.40	+0.16
Hanoi	136.15	+0.18
HNX30	254.68	-0.01
UPCoM	63.43	-0.06
USD/VND	23,181	+0.01
10-yr govt bond (%)	2.53	-0
Overnight rate (%)	0.14	+4
Oil (WTI, \$)	40.23	+2.03
Gold (LME, \$)	1,921.95	-0.04



Market Commentary

VNIndex 929.86P (+0.44%) Volume (mn shrs) 323.6 (-18.8%) Value (U\$mn) 280.6 (-27.8%)

HNXIndex 136.15P (+0.18%)
Volume (mn shrs) 35.1 (-45.3%)
Value (U\$mn) 20.3 (-39.3%)

UPCoM 63.43P (-0.06%) Volume (mn shrs) 19.1 (-37.9%) Value (U\$mn) 12.5 (-25.0%)

Net foreign buy (U\$mn) -1.6

Stocks posted further gains on the new decree issuance that paved the way for the Government to raise capital in state-owned banks. Three state-owned banks - Vietcombank (VCB, +0.7%), VietinBank (CTG, +5.0%) and Bank for Investment & Development (BID, +0.7%) led other banks like Techcombank (TCB, +0.9%) and Sacombank (STB, +1.1%) higher. Textlie leading company Thanh Cong Garment (TCM, +0.9%) climbed on September positive performance, and spread the rising momentum over the whole industry - Century Fiber (STK, +1.9%) and TNG Investment and Trading (TNG, +0.8%). Meanwhile, the Coronavirus-hit Vietnam Airlines (HVN, -0.4%) announed a big loss in nine-month earnings, which was the reason Airports Corp (ACV, -1.9%) and Vietjet Aviation (VJC, Unch) underperformed today. Pork price falls led related stocks Dabaco (DBC, -1.6%) and Masan MeatLife (MML, -2.5%) lower. Foreign investors netsold, focusing on Masan Group (MSN, +6.6%), Bank for Investment & Development (BID, +0.7%), and Hoa Sen Group (HSG, -2.8%).

VN Index & HNX Index



USD/VND & 10-year government bond rates

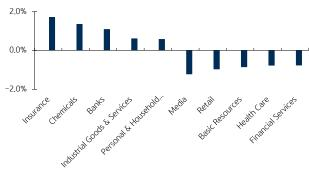


+ 4.0



Source: FiinPro, KB Securities Vietnam

VN Index sector performance



Source: Bloomberg, KB Securities Vietnam

Futures/ETFs

VN30 878.35P (+0.39%)
VN30 futures 876.4P (+0.16%)
Open 874.0P
High 876.9P
Low 872.5P

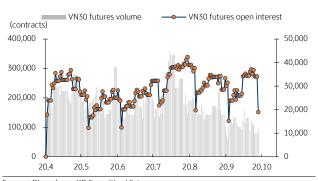
Futures moved sideways and ended lower amid cautious sentiment after Johnson & Johnson paused COVID-19 vaccine trials. The basis opened at minus 0.9 bps and traded in minus 1.0 – 1.3 range in the morning before narrowing down to minus 1.95 in the ATC. Foreigners rolled over to November contracts ahead of the expiry this week, and trading volumes fell to a low level.

Contracts 75,796 (-18.5%)

VN30 futures & VN30 index



VN30 futures volume & open interest



Source: Bloomberg, KB Securities Vietnam Source: FiinPro, K

Front month VN30 futures basis



Source: Bloomberg, KB Securities Vietnam

Vietnam ETFs - 3-mth cumulative net buy

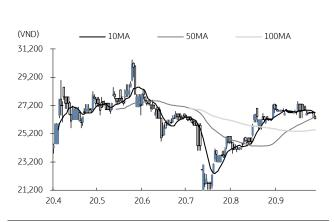


Source: FiinPro, KB Securities Vietnam

3 ★ KB Securities | VIETNAM

Market Movers

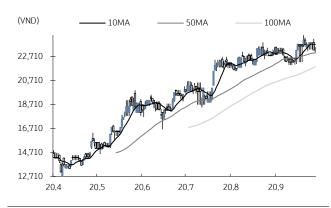
Vietnam Airlines (HVN)



Source: Bloomberg, KB Securities Vietnam

- HVN closed down 0.4% to VND26,250
- HVN chief accountant, Mr. Tran Thanh Hien, said the airline recorded a three-quarter loss of VND10,750 billion on revenue of VND23,948 billion (down 58.3% YoY). In the first nine months, HVN achieved a market share of 51.7% of domestic passengers, made 46,700 flights, and carried 11.9 million passengers and 146,000 tons of cargo.

Thanh Cong Garment (TCM)



Source: Bloomberg, KB Securities Vietnam

- TCM closed up 0.9% to VND23,450
- TCM disclosed September earnings at VND26 billion (up 74% YoY) on revenue of VND293 billion (up 10.4% YoY). The textile company's performance posted remarkable improvements in September and 3Q20, boosted by a surge in the antibacterial fabric masks and medical protective equipment exports to the US and a rebound in the number of traditional orders.

KBSV Model Portfolio

KBSV Research Team

Investment approach:

- Seeks to outperform the VN30 Index by identifying the most attractive stocks within our coverage universe over the next 3 months
- Employs a risk-managed exit strategy that sets a profit target of +30% and stop loss of -15%
- Uses an equal-active-weight (with monthly rebalancing method) approach that allocates 100% of the portfolio to stocks that, at times, can include a VN30 index ETF

	VN30 Index	Master Portfolio
Daily return	0.39%	0.36%
Cum, return	-0.08%	-0.90%

Performance vs VN30 Index



KBSV domestic model portfolio

Ticker	Inclusion date	Close 20/10/13	Daily return (%)	Cumulative return (%)	M ain investment catalysts
					- Optimizing revenue from DMG & TGDD chains
Mobile World (MWG)	19/08/09	106,200	-1.2%	-8.4%	- BHX expects to reach break-even point soon at stores and distribution centers
(IVI VVG)					- In the long term, BHX aims to capture 10-15% of the food retail market
					- Leader in mid- to high-end housing & Japanese partners for large urban area (UA) projects
Nam Long Invest (NLG)	19/06/03	26,600	0.4%	8.8%	- Largest urban area developer (Mizuki Park UA, Akari City UA & Waterpoint US)
Phu Nhuan					- Strong topline supported by transaction volumes (2018 +34%) & ASPs (2018 +5%)
Jewelry	19/03/22	62,500	0.8%	-18.5%	- Strongest customer base to capture lucrative watch segment (5%of sales by 2022E)
(PNJ)					- Core business activities growing again after the "ERP" incident
Militany Dank					- Military Insurance Corporation (MIC) non-life premiums to boost 2019 non-bank income
Military Bank (MBB)	18/12/18	17,500	-0.3%	2.0%	- Retail Ioan mix (M credit) supports 4%NIM against pricing competition (ACB/MBB)
(MBB)					- M credit work-in-progress but low-cost funding from Shinsei triples key cash loan mkt
Defrie Flee Fre					- Office lease management & E-town Central occupancy generates stable cash flow
Refrig Elec Eng (REE)	18/10/11	41,650	-0.1%	22.5%	- Strategic investments in utility industry provides stable/long-term dividend stream
FPT Corp					- Software outsourcing foothold in Japan/US/Asia-Pacific/EU drives 25%overseas CAGR
(FPT)	18/09/06	50,700	-0.4%	51.4%	- Telecoms stable 15%growth/solid subscriber growth & profitable Pay-TV from 2020E
(,					- 20%+ earnings momentum by 2020E
Vietin Bank					- Building on strong earnings recovery in 2019 & optimistic outlook for 2020
(CTG)	20/01/31	30,550	5.0%	25.2%	- Growing expectations for capital increase in 2020 to offset loan-growth concerns
(0.0)					- Already improved asset quality and benign credit risks for 2020
Viotiot					- nCoV outbreak impact meaningful but short-lived & fully-reflected in stock price
Vietjet (VJC)	19/02/05	105,000	0.0%	-18.7%	- Lower fuel costs silver lining to offset lower passenger volumes
(****)					- Growth prospects intact as Long Thanh airport project schedule pulled forward
Llee Dhe Creun					- Steel consumption starts to rebound
Hoa Pha Group (HPG)	19/12/04	28,000	-0.9%	43.3%	- Construction steel prices show signs of rising again
(1 11 0)					- Increased capacity from Dung Quat project helps HPG expand market share
Kinhbac City					- Strong pricing for upcoming land sales after Trang Due urban land sales in 4Q19
Development	20/03/09	14,400	0.3%	5.1%	- Beneficiary of more production facilities from EU companies after EU-Vietnam FTA
(KBC)					- Re-location of supply chains from China after COVID-19 scare

Source: Bloomberg, KB Securities Vietnam

Market Monitors

Ho Chi Minh - Net foreign buys/sells

	Chg	For. own	Net buy
Ticker	(%)	(%, -1d)	(VND bn)
VCB	0.7%	23.6%	50.0
HPG	-0.9%	34.0%	26.4
CTG	5.0%	29.9%	19.2
VIC	0.2%	13.8%	15.8
DCM	0.4%	2.3%	12.2
	Chg	For. own	Net sell
Ticker	(%)	(%, -1d)	(VND bn)
MSN	6.6%	38.1%	-92.8
BID	0.7%	17.4%	-18.3
HSG	-2.9%	10.0%	-14.1
CTD	-2.8%	47.0%	-11.3
KDH	-1.0%	41.6%	-9.8

Source: FiinPro, KB Securities Vietnam

Sectors - Top 5 best/worst weekly performance

	Chg	Key
Top 5 best performers	(%)	stocks
Insurance	9.3%	BVH, BIC
Chemicals	3.7%	GVR, DPR
Food & Beverage	3.6%	MSN, VCF
Banks	1.9%	CTG, VCB
Personal & Household Goods	1.4%	PNJ, RAL
	Chg	Key
Top 5 worst performers	(%)	stocks
Media	-6.4%	YEG, PNC
Automobiles & Parts	-2.6%	TCH, CSM
Oil & Gas	-2.0%	PLX, PVD
Construction & Materials	-1.4%	BMP, HBC
Basic Resources	-0.8%	HPG, HSG

Source: Bloomberg, KB Securities Vietnam

Hanoi – Net foreign buys/sells

	Chg	For. own	Net buy
Ticker	(%)	(%, -1d)	(VND bn)
DTD	0.5%	0.1%	2,3
IDV	0.4%	15.5%	0.7
SHS	-1.5%	5.6%	0.6
NTP	-0.6%	18.9%	0.4
SDN	-10.0%	25.2%	0.3
	Chg	For, own	Net sell
Ticker	(%)	(%, -1d)	(VND bn)
VCS	1.6%	2.9%	-1.1
INN	2.3%	9.8%	-0.4
IDC	0.0%	0.2%	-0.4
BVS	-0.8%	23.9%	-0.3
DNM	-1.0%	4.2%	-0.2

Source: FiinPro, KB Securities Vietnam

Sectors - Top 5 best/worst monthly performance

	Chg	Key
Top 5 best performers	(%)	stocks
Basic Resources	12.0%	HPG, HSG
Retail	11.4%	MWG, PET
Insurance	11.1%	BVH, BMI
Chemicals	9.8%	GVR, DCM
Financial Services	9.7%	SSI, VCI
	Chg	Key
Top 5 worst performers	(%)	stocks
Media	-10.6%	YEG, PNC
Travel & Leisure	-2.0%	VJC, HVN
Real Estate	-0.2%	VRE, BCM
Oil & Gas	0.0%	PLX, PVD

Source: Bloomberg, KB Securities Vietnam

Vietnam - Focus stocks

Sector	Code	Company name	Price	Mkt cap (VNDbn,	Trading value	For avail	P/E	(X)	EPS CAGR	ROE	(%)	P/B	(X)		Performa	nce(%)	
				USDmn)	(VNDmn, USDmn)	(%, -1d)	20E	21E	(%)	20E	21E	20E	21E	1D	1W	1M	YTI
	VIC	VINGROUP JSC	94,100	318,287 (13.730)	40,216 (1.7)	22.9	51.3	37.7	21.9	6.6	8.7	3.6	3.3	0.2	2.5	3.3	- 18
	VHM	VINHOMES JSC	78,100	256,911 (11.083)	144,622 (6.2)	27.0	9.5	8.3	35.0	38.5	30.8	3.0	2.3	0.8	2.6	0.5	-
Real	VRE	VINCOMRETAILJS	27,200	61,807 (2.666)	74,451 (3.2)	18.3	24.4	18.0	2.8	9.1	11.7	2.2	2.0	0.4	-1.1	-4.2	-2
estate	NVL	NO VA LAND INVES	62,000	61,105 (2.636)	83,056 (3.6)	32.6	16.5	17.2	1.9	14.1	11.9	2.4	-	-0.8	-2.1	-1.4	
	KDH	KHANG DIEN HOUSE	23,850	13,328 (575)	(0.6)	7.4	12.2	10.2	14.7	14.1	15.8	1.6	1.4	-1.0	-4.2	-1.0	
	DXG	DATXANH GROUP	11,050	5,727 (247)	51,682 (2.2)	14.2	11.1	5.4	-39.2	5.5	14.0	0.7	0.6	1.8	-3.1	10.8	-:
	VCB	BANK FOR FOREIGN	86,500	320,818	(3.7)	6.4	19.6	16.9	10.3	19.7	18.8	3.3	2.8	0.7	3.1	5.1	
	BID	BANK FOR INVESTM	41,250	165,908 (7.157) 74,903	60,355 (2.6) 127,894	12.6	35.4	19.6	- 10.5	9.1	12.5	2.2	2.0	0.7	2.0	2.0	-
	TCB	VIETNAM TECHNOLO	21,400	(3.231) 113,750	(5.5) 178,885	0.0	7.4	6.2	3.9	15.6	15.5	1.0	0.9	0.9	-4.5	0.5	
	CTG VPB	VIETNAM JS COMM VIETNAM PROSPERI	30,550 23,400	(4.907) 57,043	(7.7) 120,293	0.1	16.5 6.9	13.4	18.7 5.5	10.2	11.4	1.4	1.3	5.0	12.3	19.3	
Banks	MBB	MILITARYCOMMERC	17,500	(2.461) 48,530	(5.2) 134,687	0.0	6.8	5.7	7.0	18.0	17.6	1.1	0.9	-0.3	-2.0	12.7	
	HDB	HDBANK	24,000	(2.094) 30,137	(5.8) 41,240	9.7	7.5	6.6	20.1	20.2	20.1	1.3	1.1	- 1.4	-2.8	2.8	
	STB	SACOMBANK	13,450	(1.300) 24,259 (1.047)	(1.8) 259,338 (11.2)	14.5	12.7	9.7	16.4	7.9	9.2	0.9	0.8	1.1	-5.3	20.6	
	TPB	TIEN PHONG COMME	24,850	20,292 (875)	52,904	0.0	6.7	5.5	29.4	22.4	20.3	1.2	1.0	0.2	-1.0	7.3	
	EIB	VIETNAM EXPORT-I	17,400	21,392 (923)	6,017 (0,3)	0.1	37.4	35.9	-6.9	3.6	3.6	1.3	1.3	1.2	-0.9	4.2	
Insurance	BVH	BAOVIETHOLDING	53,700	39,863	(1.9)	20.7	32.6	27.6	2.6	6.3	7.7	2.0	2.0	1.5	10.4	12.7	
	BMI	BAOMINHINSURANC	29,150	2,663 (115) 10,546	11,848 (0.5) 101,337	14.7	-	-	-	8.2	9.1	1.1	1.1	0.2	2.8	19.0	
	SSI	SSISECURITIESC	17,550	(455) 5,680	(4.4) 26,287	49.9	12.1	9.8	- 16.8	9.0	10.6	1.0	0.9	-1.7	-3.3	11.4	
Securities	VCI	VIET CAPITAL SEC	34,300	(245) 6,711	(1.1) 63,857	72.0	-	-	-	-	-	-	-	-2.0	7.2	23.4	
	HCM	HOCHIMINH CITY	22,000	(290) 3,222	(2.8) 24,247	50.9	42.0		- 40.4	7.4	- 44.0	- 10	-	-0.7	0.0	11.1	
	VND	VNDIRECT SECURIT VIET NAM DAIRYP	15,450	(139) 223,802	(1.0) 185,842	16.4 42.0	21.5	20.0	-19.1	37.9	38.6	7.5	6.8	-2.2	0.3	3.8	_
Congumer	SAB	SAIGON BEER ALCO	184,000	(9.655) 117,996	(8.0) 16,348	36.9	28.4	24.3	0.6	21.6	23.8	5.8	5.1	-2.2	-1.2	-2.1	
Consumer staples	MSN	MASAN GROUP CORP	74,800	(5.090) 87,866 (3.790)	(0.7) 135,513 (5.8)	10.9	99.8	39.0	-57.2	2.3	6.8	2.4	2.5	6.6	29.0	36.0	
	HNG	HOANG ANH GIA LA	11,800	13,081	22,658	48.8	-			-	-	-	-	0.0	-2.1	-4.5	
	VJC	VIETJETAVIATION	105,000	55,003 (2.373)	42,183 (1.8)	12.5	-	15.9	-	8.9	21.4	3.4	3.2	0.0	0.5	-0.8	
Industrials (transport)	GMD	GEMADEPTCORP	23,700	7,037	(0.6)	0.0	17.8	15.6	-54.0	6.8	7.5	1.2	1.2	-1.0	-4.0	0.4	
	CII	HOCHI MINH CITY	18,750	4,478 (193)	36,762	36.0	9.4	8.8	142.2	9.6	9.4	0.9	8.0	-0.8	-1.3	4.5	
	ROS	FLC FAROS CONSTR	2,310	1,311 (057) 10,715	18,238 (0.8) 148,746	47.0	-	-	-	-	-	-	-	-0.4	-0.9	6.0	
Industrials (capital	GEX	VIETNAM ELECTRIC	22,800	(462) 4,784	(6.4) 76,279	35.1	27.9	12.0	-20.9	10.5	13.6	-	-	0.9	-3.8	-9.7	
goods)	CTD	COTECCONS CONSTR	62,700	(206) 12,914	(3.3) 18,020	2.1	7.7	8.2	-33.3	7.5	7.0	0.6	0.5	-2.8	-2.8	-14.9	
	REE	REE	41,650	(557)	(0.8)	0.0	8.5	7.5	-9.9	13.4	14.0	1.1	1.0	-0.1	-0.1	7.6	

Source: Bloomberg, KB Securities Vietnam

7

Жь KB Securities | VIETNAM

Vietnam - Focus stocks

Sector	Code	Company name	Price	Mkt cap	Trading value	For	P/E	(X)	EPS CAG	ROE	(%)	P/B	(X)	Pe	rforma	nce (%	,)
Sector	Code	Company name	Price	(VNDbn, USDmn)	(VNDmn, USDmn)	avail (%, -1d)	20E	21E	R (%)	20E	21E	20E	21E	1D	1W	1M	YTD
	GAS	PETROVIETNAM GAS	75,000	143,546 (6.192)	54,147 (2.3)	45.9	19.1	15.0	-17.2	15.8	18.4	2.8	2.6	0.0	3.4	4.5	-20.
Utilities	NT2	PETROVIETNAMNHO	23,300	6,708 (289)	5,210 (0.2)	29.9	10.1	10.2	-5.4	16.4	16.5	1.6	1.6	0.4	-1.1	-1.9	7.
	PPC	PHA LAITHERMAL	23,750	7,615 (328)	4,946 (0.2)	33.2	8.7	8.0	- 11.7	15.2	15.8	1.2	1.2	0.4	-0.4	-2.3	- 11.
	HPG	HOA PHATGRP JSC	28,000	92,772 (4.002)	372,083 (16.1)	15.0	9.6	8.1	5.5	18.2	19.1	1.6	1.4	-0.9	-0.9	14.5	43.
	DPM	PETROVIETNAM FER	17,100	6,692 (289)	55,874 (2.4)	36.8	10.8	11.5	1.4	8.9	8.0	0.8	0.8	-0.6	-0.3	1.5	32.
Materials	DCM	PETROCA MAU FER	12,000	6,353 (274)	41,276 (1.8)	46.7	-	-	-	-	-	-	-	0.4	0.0	27.7	84.
	HSG	HOA SEN GROUP	15,350	6,821 (294)	221,527 (9.6)	39.0	8.2	8.3	45.8	14.4	12.5	1.0	0.9	-2.8	-2.5	29.0	106.
А	AAA	ANPHATBIOPLAST	12,150	2,566 (111)	27,733 (1.2)	97.8	5.7	6.6	45.6	13.3	10.5	0.6	0.6	0.0	-3.2	-3.2	-4.
	PLX	VIETNAM NATIONAL	49,350	60,148 (2.595)	18,865 (0.8)	3.9	48.0	17.6	-40.0	5.8	15.1	2.5	2.1	0.0	- 1.7	-0.7	- 11.
Energy	PVD	PETROVIETNAM DRI	11,550	4,864 (210)	84,422 (3.6)	38.7	50.8	27.3	-20.4	8.0	0.7	0.4	0.3	-0.9	-5.7	6.0	-23.
	PVT	PETROVIETTRANSP	13,250	3,729 (161)	36,087 (1.6)	29.2	8.7	7.6	-18.0	9.2	9.9	0.7	0.7	-2.9	-7.7	14.2	-21
	MWG	MOBILEWORLD INV	106,200	48,075 (2.074)	95,276	0.0	13.1	10.1	9.9	26.5	27.3	3.1	2.5	-1.2	1.0	13.7	-6.
0	PNJ	PHUNHUANJEWELR	62,500	14,070 (607)	42,459	0.0	16.0	13.5	-1.8	21.0	22.7	2.8	2.6	0.8	2.3	5.0	-27.
Consumer discretionary	YEG	YEAH1GROUP CORP	44,000	1,298 (056)	(0.0)	69.3	18.5	13.5	-28.1	6.7	8.5	1.2	1.1	-1.7	-7.6	-10.2	18.
	FRT	FPT DIGITAL RETA	23,900	1,888	(0.8)	13.0	16.0	10.8	-41.1	9.1	12.6	1.3	1.2	1.3	-2.2	-0.8	13.
	PHR	PHUOC HOA RUBBER	56,300	7,629 (329)	53,392	36.2	7.7	7.4	24.7	35.8	30.2	2.5	2.2	0.5	-4.1	-3.8	47
Healthcare	DHG	DHGPHARMACEUTIC	104,000	13,598 (587)	780 (0.0)	45.2	20.4	18.8	8.0	20.3	19.8	3.8	3.6	-1.5	-0.8	-0.5	13.
	PME	PYMEPHARCOJSC	69,100	5,183	(0.0)	37.9	14.7	-	7.3	16.4	-	2.4	-	0.1	-0.6	-1.8	27.
IT	FPT	FPTCORP	50,700	39,744 (1.715)	82,757 (3.6)	0.0	11.4	9.8	19.9	23.4	24.5	2.4	2.1	-0.4	0.4	3.2	0.

Source: Bloomberg, KB Securities Vietnam

KB SECURITIES VIETNAM RESEARCH

Head of Research – Nguyen Xuan Binh

binhnx@kbsec.com.vn

Macro/Strategy

Head of Macro & Strategy – Tran Duc Anh

anhtd@kbsec.com.vn

Macro Analyst - Thai Thi Viet Trinh

trinhttv@kbsec.com.vn

Market Strategist - Le Anh Tung

tungla@kbsec.com.vn

Equity (Hanoi)

Head of Equity Research (Hanoi) – Duong Duc Hieu

hieudd@kbsec.com.vn

Information Technology & Logistics Analyst - Nguyen Anh Tung

tungna@kbsec.com.vn

Property Analyst - Pham Hoang Bao Nga

ngaphb@kbsec.com.vn

Power & Construction Material Analyst - Le Thanh Cong

conglt@kbsec.com.vn

Financials Analyst - Nguyen Thi Thu Huyen

huyenntt@kbsec.com.vn

Equity (Ho Chi Minh)

Head of Equity Research (Ho Chi Minh) - Harrison Kim

harrison.kim@kbfg.com

Consumer & Retailing Analyst - Dao Phuc Phuong Dung

dungdpp@kbsec.com.vn

Fisheries & Pharmaceuticals Analyst - Nguyen Thanh Danh

danhnt@kbsec.com.vn

Oil & Gas & Chemicals Analyst - Nguyen Vinh

vinhn@kbsec.com.vn

KB SECURITIES VIETNAM (KBSV)

Head Office:

Levels G, 2 & 7, Sky City Tower, 88 Lang Ha Street, Dong Da District, Hanoi, Vietnam

Tel: (+84) 24 7303 5333 - Fax: (+84) 24 3776 5928

Hanoi Branch:

Level 1, VP Building, 5 Dien Bien Phu, Ba Dinh District, Hanoi, Vietnam

Tel: (+84) 24 7305 3335 - Fax: (+84) 24 3822 3131

Ho Chi Minh Branch:

Level 2, TNR Tower Nguyen Cong Tru, 180-192 Nguyen Cong Tru Street, District 1, HCMC, Vietnam

Tel: (+84) 28 7303 5333 - Fax: (+84) 28 3914 1969

Saigon Branch:

Level 1, Saigon Trade Center, 37 Ton Duc Thang, Ben Nghe Ward, District 1, HCMC, Vietnam

Tel: (+84) 28 7306 3338 - Fax: (+84) 28 3910 1611

CONTACT INFORMATION

Institutional Client Center: (+84) 28 7303 5333 - Ext: 2656 Private Customer Care Center: (+84) 24 7303 5333 - Ext: 2276

Email: ccc@kbsec.com.vn Website: www.kbsec.com.vn

Investment ratings & definitions

Investment Ratings for Stocks

(based on expectations for absolute price gains over the next 6 months)

Buy:	Hold:	Sell:
+15% or more	+15% to -15%	-15% or more

Investment Ratings for Sectors

(based on expectations for absolute price gains over the next 6 months)

Positive: Neutral: Negative:
Outperform the market Perform in line with the market Underperform the market

Opinions in this report reflect the professional judgment of the research analyst(s) as of the date hereof and are based on information and data obtained from sources that KBSV considers reliable. KBSV makes no representation that the information and data are accurate or complete and the views presented in this report are subject to change without prior notification. Clients should independently consider their own particular circumstances and objectives and are solely responsible for their investment decisions and we shall not have liability for investments or results thereof. These materials are the copyright of KBSV and may not be reproduced, redistributed or modified without the prior written consent of KBSV. Comments and views in this report are of a general nature and intended for reference only and not authorized for use for any other purpose.