

VIETNAM DAILY

[Market Commentary]

Stocks posted modest gains in mixed trading as positive comments from the Vinhomes shareholders' meeting helped boost the Vin family heavy weights

[Futures/ETFs]

Futures knocked down to negative in the closing auction on the iShares Frontier 100 rebalancing

[Market Movers] VHM, HPG, VPB

[Macro/Strategy] Updates on policy rate cut

[Sector/Company Updates] Oil & Gas; FRT

May 29, 2020

		Chg
	Index	(%, bp)
Ho Chi Minh	864.47	+0.36
VN30	806.23	+0.27
VN30 futures	785.00	-0.63
Hanoi	109.81	+0.16
HNX30	216.59	+0.33
UPCoM	55.03	+0.04
USD/VND	23,282	-0.11
10-yr govt bond (%)	3.10	-2
Overnight rate (%)	0.41	-14
Oil (WTI, \$)	32.49	-3.62
Gold (LME, \$)	1,725.08	+0.39



Market Commentary

VNIndex 8	864.47P (+0.36%)
Volume (mn sh	rs) 281.7 (+7.8%)
Value (U\$mn)	210.3 (-33.0%)
HNXIndex	109.81P (+0.16%)
Volume (mn sh	rs) 56.8 (+36.5%)
Value (U\$mn)	18.2 (-6.6%)
UPCoM	55.03P (+0.04%)
Volume (mn sh	rs) 26.6 (+114.6%)
Value (U\$mn)	10.2 (+47.4%)
Net foreign bu	y (U\$mn) −3.6

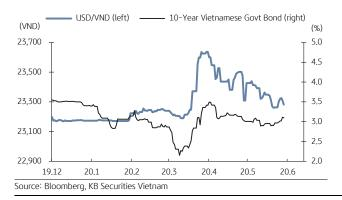
Stocks posted modest gains in mixed trading as positive comments from the Vinhomes shareholders' meeting helped boost the Vin family heavy weights. Vinhomes (VHM, +2.1%) and Vincom Retail (VRE, +2.2%) led the gains in Vin family stocks after Vinhomes reaffirmed bullish 2020E guidance. The company's expansion into industrial parks also helped Kinh Bac City Development (KBC, +1.4%), Long Hau Corp (LHG, +2.0%) and Tan Tao Investment & Industry (ITA, +6.7%) trade higher. VP Bank (VPB, +1.1%) rose after announcing that it will sell a 49% stake in its consumer finance company - FE Credit - to a strategic partner. Vietjet (VJC, -0.3%) and Vietnam Airlines (HVN, -1.1%) fell after the National Steering Committee for COVID-19 Prevention & Control delayed restarting international flights to Vietnam. Oil & gas stocks closed mixed despite the overnight rebound in oil prices, with PV Gas (GAS, +0.7%) and (PLC, +1.8%) gaining and PV Drilling & Well Services (PVD, -0.9%) and (PVB, -2.1%) losing ground. Higher oil prices also led to weakness in the fertilizer stocks, with PV Camau Fertilizer (DCM, -0.2%) and PV Fertilizer & Chemical (DPM, -0.7%) both down. Foreigners were net sellers, focusing on Hoa Sen Group (HSG, -1.8%), APAX holdings (IBC, -0.9%) and Power Construction No.1 (PC1, +0.6%).

VN Index & HNX Index

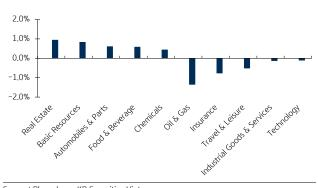


Source: Bloomberg, KB Securities Vietnam

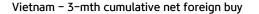
USD/VND & 10-year government bond rates



VN Index sector performance



Source: Bloomberg, KB Securities Vietnam





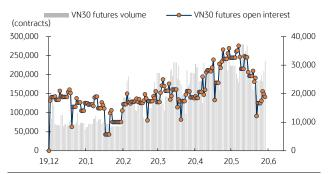
Futures/ETFs

VN30	806.23P (+0.27%)
VN30 futures	785.0P (-0.63%)
Open	788.6P
High	792.8P
Low	776.1P
Contracts	186,324 (-21.0%)

Futures knocked down to negative in the closing auction on the iShares Frontier 100 rebalancing. The basis was weak for most of the day as futures traded in negative territory despite the underlying VN30 cash index being positive for most of the day. The basis opened at negative 18.66 basis points but fell deeper into backwardation on local selling and dropped to as low as 27.07 basis points before closing at minus 21.23 basis points. Market on close selling from the rebalancing of the iShares Frontier 1000 ETF pushed June contracts negative despite trading positive on local short covering just before the closing auction. Foreigners were small net buyers of June contracts. Trading volumes were light.



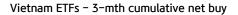


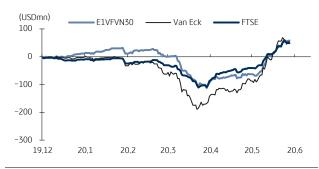


Source: Bloomberg, KB Securities Vietnam

Front month VN30 futures basis



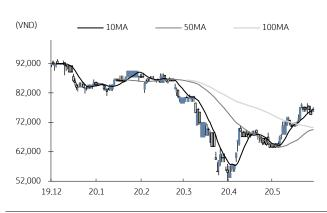




Source: FiinPro, KB Securities Vietnam

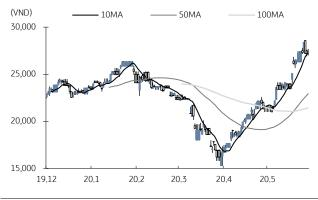
Market Movers

Vinhomes (VHM)



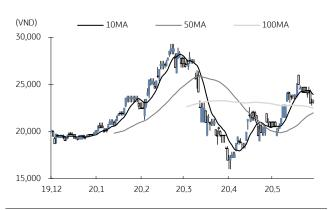
Source: Bloomberg, KB Securities Vietnam

Hoa Phat Group (HPG)



Source: Bloomberg, KB Securities Vietnam

VPBank (VPB)



Source: Bloomberg, KB Securities Vietnam

- VHM increased by 2.1% to VND 76,600
- Shareholders approved VHM's 2020E guidance for a 27% increase in earnings to VND31,000 billion on revenue that is expected to jump by 88% YoY to VND97,000 billion. The company will not pay any cash dividends for 2019 performance and will reinvest all retained earnings for major projects in 2020E.
- The company also announced plans to invest VND10,000 billion to develop industrial parks located near large urban centers in Hai Phong, Hai Duong and Quang Ninh over the next one to two years.
- HPG increased by 0.7% to VND 27,400
- HPG signed a contract to sell an additional 120,000 tons of steel billets for VND1,000 billion to Hangzhou CIEC Group. This adds to the 100,000 tons of billets purchased in 2019 and 60,000 tons bought in the first four months of the year.

- VPB increased by 1.1% to VND 23,350
- Shareholders approved VPB's 2020 pre-tax earnings guidance of VND10,214 billion (down 1.1% YoY) and credit growth target of 12.3% YoY to VND304,744 billion. The CEO also announced that it would soon sell up to a 49% stake in FE Credit to a strategic investor. Other full-year objectives included asset growth of 12.7% YoY to VND425,132 billion and deposit growth of 10.4% YoY to VND299,728 billion.

KB Securities

Updates on policy rate cut

Deposit rates dip but may rise again

Macro Analyst Thai Thi Viet Trinh trinhttv@kbsec.com.vn Financials Analyst Nguyen Thi Thu Huyen huyenntt@kbsec.com.vn

May 29, 2020

Banks move quicker to lower mid-long-term deposit rates after this SBV cut

Medium- and long-term deposits rates have fallen faster than in the past after the most recent cut in the policy rates by the State Bank of Vietnam. This can largely be attributed to banks protecting net interest margins with the higher proportion of lower-rate relief loans to support customers during the coronavirus. That said, the pace of falling deposits rates still lags lending rates despite efforts by the central bank to maintain abundant liquidity in the banking system.

Prudential measures will likely see rates rise again on longer-term deposits

Deposit rates should rise again in the second half – especially for terms six-months and longer – as prudential measures to reduce short-term funding at the banks come into effect from October. The State Bank of Vietnam will lower the cap on the proportion of short-term funding for medium- and long-term loans to 37% of the outstanding balance from 40% now. This will likely see continued shift in the deposit mix to products with terms that are six-months or longer.

Net interest margins at the banks to suffer from deposit competition

Competition for deposits remains intense as mid-size and weaker-positioned banks use aggressive deposit pricing to attract customers. This prevents the state-owned banks and larger joint-stock banks from lowering deposit rates as even the large deposit-takers are wary of losing customers. Although we expect post-COVID-19 recovery to reduce preferential lending and allow loan yields to improve in the coming quarters, net interest margins could contract by 10-25 basis points from the 3.3%-3.4% levels on customer loans seen in 2019 as sticky deposit rates fail to offset lower lending rates.

Oil & Gas

KBSV RESEARCH

KB Securities

Oil & Gas & Chemicals Analyst Nguyen Vinh vinhnguyen@kbsec.com.vn

May 29, 2020

May upstream output still down while downstream output recovers

Upstream output plunges in May

May's monthly statistical report from the General Statistics Office (GSO) reveals little signs of rebound for crude oil & natural gas output but some early signs of recovery for refined products and LPG. Crude output fell another 3.3% MoM to 108.7 thousand barrels and still down 15.7% YoY. Natural gas output was largely flat, with wet gas volumes reaching 0.78 bcm or up 0.04% MoM but still down 13.5% due to lower reserves and slower E&P activities. Refined products showed better signs of recovery, with output up 3.2% MoM and up 32.2% YoY to 1.13 million tons. LPG also fared well, increasing by 13.4% MoM to 75.4 thousand tons and up 16.4% YoY. Both categories improved in May due to easing coronavirus lockdowns as well as the base effect from higher utilizations at the *Nghi Son Refinery* compared to the startup phase in 2019.

Thi Vai Terminal & NCS2-p2 pipeline are ahead of schedule...

Startup of the LNG facilities run by PV Gas (GAS) at *Thi Vai Terminal* and *Nam Con Son 2 – Phase 2 (NCS2–p2)* pipeline are running ahead of schedule. Phase 1 of the *Thi Vai Terminal* should be ready to supply one million tons of LNG per year to the *Nhon Trach 3 & 4* power plants and some industrial clients by 2022E. Moreover, GAS has already opened bidding for the feasibility study on Phase 2 to upgrade the capacity at the *Thi Vai Terminal* to three million tons per year. The *NCS2–p2* pipeline is scheduled for startup in 3Q to transport 7.9 million cubic metres of wet gas per day from the *Thien Ung–Dai Hung* and *Sao Vang–Dai Nguyet* gas fields to the *GPP2* gas processing plant.

...but Block B & Blue Whale megaprojects are being delayed

The Final Investment Decisions (FIDs) on the *Block B* and *Blue Whale* gas fields have not yet been approved, with the delays increasing the risk of stake sales by Thailand's PTT Exploration & Production (PTTEP) and Japan's Mitsubishi Oil Exploration Company (MOECO) from *Block B* and Exxon Mobil of the US from *Blue Whale*. Approved FIDs signal that projects have raised sufficient capital and cleared operating and legal hurdles to ensure profitability over the life of the project. The two gas fields are the largest megaprojects promising to help satisfy Vietnam's huge future energy demand, with annual output estimated at 7 billion cubic metres for *Block B* and 9.7 billion cubic metres for *Blue Whale*. May 29, 2020

FIRST TO MARKET

FPT Retail (FRT)

Aiming to triple Long Chau's topline in 2020E

Guiding 14% sales drop for FPTshop as ICT slows but aiming to triple sales at Long Chau

Consumer & Retailing Analyst

Dao Phuc Phuong Dung

dungdpp@kbsec.com.vn

— Shareholders approved FPT's 2020E guidance for a 21% drop in pretax profit to VND220 billion on a slower revenue forecast that could fall by 8% to VND15,320 billion. Specifically, the revenue outlook at *FPTshop* fell to VND 13,820 billion or down 14% YoY but management is hoping to triple revenue at the *Long Chau* pharmaceutical chain to VND1,500 billion this year. Strategies management will implement in 2020E to improve revenue growth include: 1) boosting online sales; 2) improving the conversion rate of instore customers making purchases and raising the average value per invoice of these purchases; and 3) expanding the customer base from business partners such as Mobifone, FPT University or FPT Telecom. Management also targets VND1,000 billion in sales for highmargin accessories and a 25% improvement in productivity to optimize store operating costs by transferring personnel from associated company FPT Corporation (FPT) to implement new technology platforms. For the *Long Chau* pharmaceutical chain, the company plans to open 150 new stores in 2020 vs 70 locations at the end of 2019 and develop private-label products. FRT will also pay up to VND1,500 per share in cash dividends for 2020 earnings.

Breakeven for Long Chau by 2022E after sales reach VND4,500 billion

— Management will continue to focus on expanding the *Long Chau* pharmaceutical chain to compensate for slowing traffic at the *FPTshop* as the demand for ICT products hits maturity. The company remains committed to expanding nationwide coverage to 220 locations this year that slowed to only 112 locations as of May due to the coronavirus but will accelerate new store openings in the upcoming months to meet this objective. The company will also focus on expanding its product mix, especially for private label products such as supplements, cosmetics and medical supplies. FRT expects revenue to triple to VND1,500 billion in 2020E from 2019's VND500 billion before *Long Chau* reaches a breakeven level of sales estimated at VND4,500 billion by 2022E.

Management warning of 15%-20% QoQ drop in 2Q revenue due to the coronavirus

— Management warned that 2Q sales could be down 15%-20% QoQ, which implies VND3,270 -VND3,480 billion or down 13%-18% YoY vs 1Q sales that awere only up 2% YoY. Total store closures were 170 *FPTshops* in April or about a third of all stores in the chain and all *Long Chau* locations remained open. All *FPTshops* stores reopened in May but spending remains weak, with *Long Chau* stores benefitting more from the shift in purchasing patterns from customers to basic necessities and health products due to the sharp drop in disposable income and soft consumption demand. However, weaker sales during the difficult quarter should be offset by lower rental costs after management successfully negotiated discounts to monthly rentals for most store locations for April to June.

KBSV Model Portfolio

KBSV Research Team

Investment approach:

- Seeks to outperform the VN30 Index by identifying the most attractive stocks within our coverage universe over the next 3 months
- Employs a risk-managed exit strategy that sets a profit target of +30% and stop loss of -15%
- Uses an equal-active-weight (with monthly rebalancing method) approach that allocates 100% of the portfolio to stocks that, at times, can include a VN30 index ETF

	VN30 Index	Master Portfolio
Daily return	0.27%	0.03%
Cum. return	-8.28%	-14.83%

Performance vs VN30 Index



KBSV domestic model portfolio

Ticker	Inclusion date	Close 20/05/29	Daily return (%)	Cumulative return (%)	M ain investment catalysts
Mobile World					- Optimizing revenue from DMG & TGDD chains
(MWG)	19/08/09	84,600	-0.1%	-27.0%	- BHX expects to reach break-even point soon at stores and distribution centers
(111110)					- In the long term, BHX aims to capture 10-15% of the food retail market
					- Leader in mid- to high-end housing & Japanese partners for large urban area (UA) projects
Nam Long Invest (NLG)	19/06/03	23,200	-0.6%	-13.4%	- Largest urban area developer (Mizuki Park UA, Akari City UA & Waterpoint US)
Phu Nhuan					- Strong topline supported by transaction volumes (2018 +34%) & ASPs (2018 +5%)
Jewelry	19/03/22	63,100	0.6%	-17.7%	- Strongest customer base to capture lucrative watch segment (5% of sales by 2022E)
(PNJ)					- Core business activities growing again after the "ERP" incident
Military Bank					- M ilitary Insurance Corporation (MIC) non-life premiums to boost 2019 non-bank income
(MBB)	18/12/18	17,200	-0.6%	-12.8%	- Retail Ioan mix (M credit) supports 4%NIM against pricing competition (ACB/MBB)
(1100)					- M credit work-in-progress but low-cost funding from Shinsei triples key cash loan mkt
Defeir Flee Free					- Office lease management & E-town Central occupancy generates stable cash flow
Refrig Elec Eng (REE)	18/10/11	31,250	-0.6%	-8.1%	- Strategic investments in utility industry provides stable/long-term dividend stream
FPT Corp					- Software outsourcing foothold in Japan/US/Asia-Pacific/EU drives 25% overseas CAGR
(FPT)	18/09/06	47,950	-0.1%	43.2%	- Telecoms stable 15% growth/solid subscriber growth & profitable Pay-TV from 2020 E
()					- 20%+ earnings momentum by 2020E
) (istin Deals					- Building on strong earnings recovery in 2019 & optimistic outlook for 2020
Vietin Bank (CTG)	20/01/31	22,500	-0.2%	-7.8%	- Growing expectations for capital increase in 2020 to offset loan-growth concerns
(010)					- Already improved asset quality and benign credit risks for 2020
					- nCoV outbreak impact meaningful but short-lived & fully-reflected in stock price
Vietjet (VJC)	19/02/05	113,000	-0.3%	- 12.5%	- Lower fuel costs silver lining to offset lower passenger volumes
(030)					- Growth prospects intact as Long Thanh airport project schedule pulled forward
					- Steel consumption starts to rebound
Hoa Pha Group (HPG)	19/12/04	27,400	0.7%	16.8%	- Construction steel prices show signs of rising again
(IPG)					- Increased capacity from Dung Quat project helps HPG expand market share
Kinhbac City					- Strong pricing for upcoming land sales after Trang Due urban land sales in 4Q19
Development	20/03/09	14,050	1.4%	2.6%	- Beneficiary of more production facilities from EU companies after EU-Vietnam FTA
(KBC)					- Re-location of supply chains from China after COVID-19 scare

Market Monitors

Ho Chi Min – Net foreign buys/sells

	Chg	For. Ownership	Net buy
Ticker	(%)	(%)	(VND bn)
FUESSVFL	-0.2%	54.3%	11.6
VRE	2.2%	30.8%	0.6
VCB	0.8%	23.7%	0.6
DXG	0.0%	39.7%	0.5
CTG	-0.2%	29.6%	0.5
	Chg	For. Ownership	Net sell
Ticker	(%)	(%)	(VND bn)
HSG	-1.8%	16.0%	-5.4
JVC	6.7%	46.0%	-5.0
PC1	0.6%	20.0%	-1.6
IBC	-0.9%	6.8%	-1.3
		16.3%	-1.2

Source: FiinPro, KB Securities Vietnam

Sectors - Top 5 best/worst weekly performance

	Chg	Кеу
Top 5 best performers	(%)	stocks
Chemicals	3.6%	PHR, DPM
Construction & Materials	3.4%	CTD, VGC
Financial Services	2.7%	SSI, OGC
Banks	1.9%	VCB, BID
Industrial Goods & Services	1.9%	TV2, LGC
	Chg	Кеу
Top 5 worst performers	(%)	stocks
Automobiles & Parts	-3.0%	TCH, SVC
Technology	-1.0%	FPT, SGT
Media	-0.7%	YEG, AAA
Oil & Gas	-0.6%	PLX, PVD
Personal & Household Goods	-0.3%	LIX, RAL

Source: Bloomberg, KB Securities Vietnam

Hanoi – Net foreign buys/sells

	Chg	For. Ownership	Net buy
Ticker	(%)	(%)	(VND bn)
VCS	-0.5%	2.6%	0.6
TIG	1.5%	14.2%	0.2
PLC	1.8%	0.8%	0.2
WCS	0.1%	26.4%	0.1
PGN	2.8%	0.1%	0.1
	Chg	For. Ownership	Net sell
Ticker	(%)	(%)	(VND bn)
SHB	-0.7%	7.4%	-19.6
SHS	-1.1%	8.3%	-3.3
01/6	0.0%	12,7%	-3.1
PVS	0.078	12.770	5.1
DXP	0.0%	38.3%	-0.1

Source: FiinPro, KB Securities Vietnam

Sectors - Top 5 best/worst monthly performance

	Chg	Кеу
Top 5 best performers	(%)	stocks
Basic Resources	24.8%	HPG, HSG
Banks	18.1%	VCB, BID
Oil & Gas	14.6%	PLX, PVD
Financial Services	13.4%	SSI, VCI
Food & Beverage	12.5%	VNM, SAB
	Chg	Кеу
Top 5 worst performers	(%)	stocks
Travel & Leisure	0.3%	VJC, TCT
Health Care	1.5%	DBD, DCL
Automobiles & Parts	2.2%	CTF, HHS
Media	2.4%	YEG, AAA
Retail	4.5%	MWG, PET

Vietnam – Focus stocks

Sector	Code	Company name	Price	Mkt cap (VNDbn,	Trading value	For avail	PER (X)		EPS CAGR	ROE	(%)	P/B	(X)	F	Performa	nce(%)	
Sector	Code	company name	THEE	(VNDbh, USDmn)	(VNDmn, USDmn)	(%, - 1d)	19E	20E	(%)	19E	20E	19E	20E	1D	1W	1M	ΥT
	VIC	VINGROUP JSC	97,000	328,096 (14.092)	64,885 (2.8)	22.7	45.7	26.7	28.4	8.5	12.1	3.9	3.4	0.0	0.6	5.5	- 1
	VHM	VINHOMES JSC	76,600	251,977 (10.823)	212,715 (9.1)	35.2	9.4	8.2	34.9	38.7	30.9	3.1	2.2	2.1	0.1	20.4	
Real	VRE	VINCOM RETAIL JS	27,500	62,489 (2.684)	114,015 (4.9)	18.2	23.3	18.0	6.8	9.7	11.3	2.2	2.0	2.2	6.6	19.0	-
estate	NVL	NO VA LAND INVES	53,700	52,064 (2.236)	64,136 (2.7)	32.4	17.6	18.6	- 10.9	12.0	11.7	2.1	1.9	- 1.1	0.8	0.9	
	KDH	KHANG DIEN HOUSE	22,000	11,541 (496)	16,199 (0.7)	5.1	10.6	9.5	15.8	14.4	14.8	1.4	1.3	1.1	3.3	5.0	
	DXG	DATXANHGROUP	11,300	5,862 (252)	38,973 (1.7)	9.3	5.7	5.0	-9.0	12.0	14.3	0.7	0.7	0.0	1.8	14.3	
	VCB	BANK FOR FOREIGN	85,200	315,996 (13.573)	107,324 (4.6)	6.3	18.1	14.7	15.7	20.9	21.0	3.2	2.7	0.8	5.2	25.3	
	BID	BANK FOR INVESTM	40,100	161,283 (6.927)	64,805 (2.8)	12.3	26.1	18.4	0.0	10.2	12.4	2.1	2.0	- 1.5	2.0	12.6	
	TCB	VIETNAM TECHNOLO	20,700	72,453 (3.112)	58,142 (2.5)	0.0	6.9	6.0	6.5	16.7	16.6	1.0	0.9	- 1.0	- 1.7	20.3	
	CTG	VIETNAM JS COMM	22,500	83,777 (3.598)	156,347 (6.7)	0.4	12.5	9.3	16.4	10.0	12.0	1.1	1.0	-0.2	- 1.3	12.5	
Banks	VPB	VIETNAM PROSPERI	23,350	56,921 (2.445)	142,622 (6.1)	0.0	6.9	5.8	3.4	17.9	17.0	1.1	1.0	1.1	-3.3	13.9	
	MBB	MILITARYCOMMERC	17,200	41,477 (1.781)	120,549 (5.2)	0.0	5.3	4.4	10.1	18.8	19.1	0.9	0.8	-0.6	-0.3	7.8	
	HDB	HDBANK	24,200	23,375 (1.004)	25,746 (1.1)	8.9	6.9	5.6	10.2	19.9	20.7	1.0	0.8	2.1	1.3	17.2	
	STB	SACOMBANK	10,300	18,578 (798)	115,743 (5.0)	14.6	8.4	6.6	31.8	8.8	10.0	0.6	0.5	0.0	1.0	13.2	
	TPB	TIEN PHONG COMME	20,650	16,862 (724)	3,803 (0.2)	0.0	4.5	4.2	44.5	25.7	21.6	1.0	-	0.0	- 1.7	18.7	
	EIB	VIETNAM EXPORT-I	17,300	21,269 (914)	7,475 (0.3)	0.0	37.2	35.7	-6.9	3.6	3.6	1.3	1.3	2.4	2.4	15.3	
Insurance	BVH	BAOVIETHOLDING	49,950	37,079 (1.593) 1,987	48,311 (2.1) 6,710	20.6	30.4	22.4	2.5	6.9	9.0	1.9	1.8	-0.9	1.6	8.1	
	BMI	BAOMINHINSURANC	21,750	(085) 8,894	(0.3) 64,953	13.3	-	-	-	6.8	8.6	0.9	0.9	0.2	3.1	-3.8	
	SSI	SSI SECURITIES C	14,800	(382) 3,746	(2.8) 16,934	49.5	9.7	7.9	- 14.7	9.5	11.0	0.9	0.8	-0.3	3.5	13.8	
Securities	VCI	VIET CAPITAL SEC	22,800	(161) 5,739	(0.7) 46,433	70.5	8.1	6.3	-24.9	10.9	12.8	0.9	0.8	-2.4	- 1.7	29.5	
	HCM	HOCHIMINHCITY	18,800	(246) 2,659	(2.0) 10,498	46.4	12.9	8.0	-22.5	10.1	15.7	1.3	1.2	-0.5	1.6	13.9	
	VND	VNDIRECTSECURIT	12,750	(114) 200,258	(0.4)	13.1	11.5	7.2	- 19.1	7.1	10.7	0.8	0.7	0.0	2.8	16.4	
	VNM	VIETNAM DAIRYP	115,000	(8.601)	(7.4) 17,403	41.2	20.2	18.8	4.4	37.8	39.2	6.7	6.1	0.2	0.5	16.2	
Consumer staples	SAB	SAIGON BEER ALCO	176,400	(4.859) 73,293	(0.7) 85,980	36.7	27.8	23.1	1.2	21.6	24.2	5.6	5.0	0.7	1.4	8.2	
	MSN	MASAN GROUP CORP	62,700	(3.148) 17,016	(3.7) 11,775	9.7	43.5	27.3	-46.8	5.2	6.2	1.6	1.5	-0.2	1.1	6.6	
	HNG	HOANGANH GIA LA	15,350	(731) 59,194	(0.5)	48.7	-	-	-	-	-	-	-	7.0	5.9	19.0	
ndustrials	VJC	VIETJETAVIATION	113,000	(2.542) 5,820	(2.2) 7,871	11.5	18.5	11.8	-21.2	19.5	27.0	3.4	3.1	-0.3	-0.9	-2.2	
transport)	GMD	GEMADEPTCORP	19,600	(250) 4,610	(0.3) 22,312	0.0	15.5	13.0	-54.8	6.9	8.0	1.0	1.0	0.0	1.6	5.4	
	CII		19,300	(<u>198)</u> 1,987	(1.0) 34,461	25.6	10.6	9.6	133.4	9.3	9.6	0.9	0.9	-2.8	-2.0	-2.8	
Industrials	ROS	FLC FAROS CONSTR	3,500	(085) 8,201	(1.5) 52,207	46.5	-	-	-	-	-	-	-	2.6	0.3	-6.9	
(capital	GEX		17,450	(352) 5,798	(2.2) 25,590	33.9	10.2	7.7	- 12.1	9.6	15.5	1.2	1.2	1.2	2.0	12.2	
goods)	CTD	COTECCONS CONSTR	76,000	(249) 9,689	(1.1) 19,362	2.5	10.3	10.3	-39.4	6.4	6.8	0.7	0.7	- 1.0	11.6	21.2	
		REE	31,250	(416)	(0.8)	0.0	6.1	5.3	-5.9	14.1	14.5	0.8	0.7	-0.6	0.2	4.2	

Vietnam – Focus stocks

a .			_ .	Mkt cap	Trading value	For	PER	(X)	EP S C A G	ROE	(%)	P/B	(X)	Pe	rforma	nce (%	,)
Sector	Code	Company name	Price	(VNDbn, USDmn)	(VNDmn, USDmn)	avail (%, -1d)	19 E	20E	R (%)	19 E	20E	19 E	20E	1D	1W	1M	YTD
	GAS	PETROVIETNAM GAS	74,400	142,398 (6,116)	62,699 (2.7)	45.7	17.1	14.7	- 15.7	16.0	19.3	2.9	2.7	0.7	0.7	17.4	-20
Utilities	NT2	PETROVIETNAMNHO	21,100	6,074 (261)	8,736 (0.4)	31.2	8.6	8.1	-2.9	16.9	18.4	1.4	1.4	-0.2	2.9	2.7	-3
	PPC	PHA LAI THERMAL	24,100	7,727 (332)	4,169 (0,2)	32.6	7.9	8.6	-8.3	16.3	14.8	1.2	1.2	- 1.0	0.2	-3.2	- 1
	HPG	HOA PHAT GRP JSC	27,400	75,653 (3.249)	284,534 (12.2)	12.5	9.1	7.0	-2.9	17.1	18.5	1.4	1.2	0.7	0.6	27.4	1
	DPM	PETROVIETNAM FER	14,800	5,792 (249)	45,817 (2.0)	36.7	10.6	9.8	-4.9	7.9	7.8	0.7	0.7	-0.7	2.1	3.5	1
Materials	DCM	PETROCA MAU FER	8,490	4,495 (193)	15,728 (0.7)	47.1	10.5	23.1	- 14.7	7.8	3.5	0.7	0.7	-0.2	- 1.0	0.4	3
	HSG	HOA SEN GROUP	9,970	4,430 (190)	94,401 (4.0)	33.0	9.7	8.0	8.1	8.0	8.8	0.7	0.6	- 1.8	2.8	35.6	З
	AAA	ANPHATBIOPLAST	12,450	2,131 (092)	28,916 (1,2)	36.2	5.4	9.1	51.8	14.8	9.0	0.6	0.5	-0.8	0.8	0.8	-
	PLX	VIETNAM NATIONAL	46,150	54,956 (2.360)	48,557 (2.1)	6.7	21.2	16.0	- 11.4	13.0	17.2	2.6	2.3	- 1.4	-0.5	14.5	- '
Energy	PVD	PETROVIETNAM DRI	10,600	4,464 (192)	65,556 (2.8)	36.5	30.4	22.5	- 1.5	1.2	1.0	0.3	0.3	-0.9	- 1.4	15.8	-2
	PVT	PETROVIETTRANSP	10,850	3,054 (131)	19,391 (0.8)	24.3	6.5	5.8	- 17.0	10.3	11.2	0.6	0.6	-0.9	3.3	10.4	-3
	MWG	MOBILEWORLDINV	84,600	38,308 (1.645)	110,085 (4.7)	0.0	9.4	7.6	15.9	29.9	30.7	2.4	1.9	-0.1	-0.5	3.5	-2
_	PNJ	PHUNHUANJEWELR	63,100	14,209 (610)	64,490 (2.8)	0.0	15.4	12.4	1.0	21.2	22.5	2.8	2.4	0.6	-0.2	10.9	-2
Consumer discretionary	YEG	YEAH1GROUP CORP	58,200	1,717 (074)	2,230 (0.1)	69.3	24.5	17.8	-28.1	6.7	8.5	1.6	1.5	0.0	- 1.4	2.5	ŧ
	FRT	FPT DIGITAL RETA	26,200	2,069	28,575 (1.2)	13.2	13.7	12.7	-33.4	11.1	10.6	1.3	1.1	5.2	4.8	23.3	2
	PHR	PHUOC HOA RUBBER	50,900	6,897 (296)	80,766 (3.5)	39.4	6.4	6.3	30.3	38.0	32.7	2.3	1.9	1.8	11.9	12.6	:
Healthcare	DHG	DHGPHARMACEUTIC	92,300	12,068 (518)	2,302 (0.1)	45.6	18.8	17.3	4.4	19.6	19.3	3.4	3.2	-0.5	-0.6	- 1.1	
	PME	PYMEPHARCOJSC	59,000	4,426	1,491 (0.1)	37.9	-	-	-	-	-	-	-	0.0	0.0	-4.4	
IT	FPT	FPTCORP	47,950	37,588 (1.614)	112,290 (4.8)	0.0	11.0	9.6	18.0	24.1	25.2	2.4	2.1	-0.1	- 1.0	8.5	

KB SECURITIES VIETNAM RESEARCH

Head of Research – Nguyen Xuan Binh binhnx@kbsec.com.vn

Macro/Strategy

Head of Macro & Strategy – Tran Duc Anh anhtd@kbsec.com.vn

Macro Analyst – Thai Thi Viet Trinh trinhttv@kbsec.com.vn

Market Strategist – Le Anh Tung tungla@kbsec.com.vn

Equity (Hanoi)

Head of Equity Research (Hanoi) – Duong Duc Hieu hieudd@kbsec.com.vn

Information Technology & Logistics Analyst – Nguyen Anh Tung tungna@kbsec.com.vn

Property Analyst – Pham Hoang Bao Nga ngaphb@kbsec.com.vn

Power & Construction Material Analyst – Le Thanh Cong conglt@kbsec.com.vn

Financials Analyst – Nguyen Thi Thu Huyen huyenntt@kbsec.com.vn

Equity (Ho Chi Minh)

Head of Equity Research (Ho Chi Minh) – Harrison Kim harrison.kim@kbfg.com

Consumer & Retailing Analyst – Dao Phuc Phuong Dung dungdpp@kbsec.com.vn

Fisheries & Pharmaceuticals Analyst – Nguyen Thanh Danh danhnt@kbsec.com.vn

Oil & Gas & Chemicals Analyst – Nguyen Vinh vinhn@kbsec.com.vn

Research Marketing

Korea Marketing Analyst – Seon Yeong Shin shin.sy@kbsec.com.vn

KB SECURITIES VIETNAM (KBSV)

Head Office:

Levels G, 2 & 7, Sky City Tower, 88 Lang Ha Street, Dong Da District, Hanoi, Vietnam Tel: (+84) 24 7303 5333 – Fax: (+84) 24 3776 5928

Hanoi Branch:

Level 1, VP Building, 5 Dien Bien Phu, Ba Dinh District, Hanoi, Vietnam Tel: (+84) 24 7305 3335 - Fax: (+84) 24 3822 3131

Ho Chi Minh Branch:

Level 2, TNR Tower Nguyen Cong Tru, 180–192 Nguyen Cong Tru Street, District 1, HCMC, Vietnam Tel: (+84) 28 7303 5333 - Fax: (+84) 28 3914 1969

Saigon Branch:

Level 1, Saigon Trade Center, 37 Ton Duc Thang, Ben Nghe Ward, District 1, HCMC, Vietnam Tel: (+84) 28 7306 3338 - Fax: (+84) 28 3910 1611

CONTACT INFORMATION

Institutional Client Center: (+84) 28 7303 5333 – Ext: 2656 Private Customer Care Center: (+84) 24 7303 5333 – Ext: 2276 Email: ccc@kbsec.com.vn Website: www.kbsec.com.vn

Investment ratings & definitions

Investment Ratings for Stocks

(based on expectations for absolute price gains over the next 6 months)							
Buy:	Hold:	Sell:					
+15% or more	+15% to -15%	-15% or more					

Investment Ratings for Sectors

(based on expectations for absolute price gains over the next 6 months)		
Positive:	Neutral:	Negative:
Outperform the market	Perform in line with the market	Underperform the market

Opinions in this report reflect the professional judgment of the research analyst(s) as of the date hereof and are based on information and data obtained from sources that KBSV considers reliable. KBSV makes no representation that the information and data are accurate or complete and the views presented in this report are subject to change without prior notification. Clients should independently consider their own particular circumstances and objectives and are solely responsible for their investment decisions and we shall not have liability for investments or results thereof. These materials are the copyright of KBSV and may not be reproduced, redistributed or modified without the prior written consent of KBSV. Comments and views in this report are of a general nature and intended for reference only and not authorized for use for any other purpose.